Strip Heaters





A Reliable Heat Source with Excellent Heat Transfer **Capabilities Due to the** Aluminum Shoe Construction

> A Rugged and Durable Heater for Flat Surface Heating Applications

Right-angle lug terminals with 10-32 binding head screws provide ease of electrical wiring.

Crown nuts B securely fasten the cover plate to the aluminum track, keeping contaminants from coming in direct contact with the tubular heating element.

TEMPCO Maxistrip Heaters are specially designed and engineered for trouble-free

performance and more efficient heating of flat surfaces. Due to the rugged construction

characteristics of this type of strip heater, it is highly recommended for applications

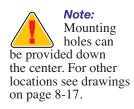
Ruggedly constructed .315 diameter heating elements are the heat source for Maxistrip heaters, providing excellent life and long, troublefree service.



D designed aluminum track houses the tubular heating element, providing an excellent heat sink for rapid heat transfer and good temperature uniformity.



Maxistrip heaters is smooth and flat, which is essential for good heat conduction. This results in exceptionally long heater life.



Design Features

- * Quick Installation
- ***** Contamination Proof
- * Various Lead Terminations
- ***** Excellent Heat Transfer
- ***** Excellent Temperature Uniformity
- * Designed for Durability and Trouble-Free Service

requiring excellent heat transfer and temperature uniformity.

Typical Applications

- ➡ Extrusion Dies
- ➡ Molds
- ➡ Hot Plates
- Drying
- ➡ Incubators
- ➡ Platens
- ➡ Sealing Bars
- ➡ Thermoforming
- ➡ Tank Heating
- ✤ Food Warmers



View Product Inventory @ www.tempco.com



AXISTR



Specifications & Tolerances

Screw Terminals

Standard Specifications and Tolerances

of Maxistrip Heaters. If tighter tolerances are required, consult Tempco.

PERFORMANCE RATINGS

Maximum Sheath Temperature: 650°F (343°C) Maximum Watt Density: 20 W/in² (3.1 W/cm²)

ELECTRICAL SPECIFICATIONS

Maximum Voltage: 277VAC

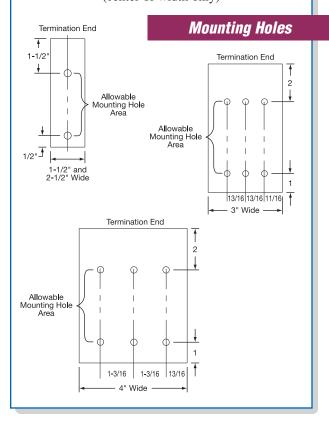
Maximum Recommended Voltage w/ Leads: 240VAC Maximum Watts: Dependent on width and length Maximum Amperage: 25 Amps Resistance Tolerance: +10%, -5% Wattage Tolerance: +5%, -10%

PHYSICAL CONSTRUCTION LIMITATIONS

Widths: 1-1/2" (38.1 mm), 2-1/2" (63.5 mm), 3" (76.2 mm), 4" (101.6 mm) Thickness: 1/2" (12.7 mm) Flatness: 0.005 per inch of the width

Mounting Holes can be located only along the phantom lines between the holes shown on these drawings.

Standard Hole Diameter: 5/16" Maximum Hole Diameter: 1/2" (center of width only)



Type S Terminal Lugs

Terminal lugs with 10-32 binding head screws are the standard termination for all Maxistrip heaters.

Type T1 Straight Terminals Straight outward screw terminals with 8-32 threads.

Type R 90° Blockhead Terminals


90° Blockhead Terminals with 10-32 threads. Special design can switch between 1800W and 900W at 240V.



Abrasion Resistant Terminations

Wire braid provides strength and protection to the lead wire insulation, offering sharp bending not possible with armor cable. 20" of wire braid and 24" flexible leads are standard.

Options: Longer leads or braid. Male or female plugs attached to leads.



By combining one or more standard width (1-1/2", 2-1/2", 3" and 4") aluminum strip heater channels, wider surface areas can be developed. Consult Tempco with your requirements.

(800) 323-6859 • Email: sales@tempco.com

Terminations



Abrasion Resistant Terminations

Type W3 Single Wire Braid Leads

Wire braid provides strength and protection to the lead wire insulation, offering sharp bending not possible with armor cable. 20" of wire braid and 24" flexible leads are standard.


Options: Longer leads or braid. Male or female plugs attached to leads.

Type R1 Single Armor Cable Leads

Armor Cable provides excellent protection against abrasion and contaminants. The cable exits through an adapter that encapsulates the element ends. The adapter and cable are silver soldered on for maximum security and seal protection. 20° of cable and 24" flexible leads are standard.

Type R1A Galvanized cable **Type R1B** Stainless steel cable

Options: Longer leads or cable. Male or female plugs attached to leads.



Type C General Purpose Stainless Steel Terminal Box

Terminal Boxes provide a simple and economical way to eliminate all live exposed terminals and electrical wiring that can be a potential hazard to employees or machines. Boxes have 1/2" trade size knockouts (actual diameter 7/8") for standard connections to simplify installation. Strip heaters fitted with boxes can be supplied factory prewired with leads, armor cable or braid.

Type CA Box only Type CC Box with SS cable **Type CB** Box with galvanized cable Type CD Box with wire braid

Quick-Disconnect High Temperature Plug

Quick-Disconnect Plug assemblies are highly recommended and should be used whenever *possible.* They provide the simplest and safest way to apply power to strip heater installations. The combination of plug and cup assembly, along with armor cable cover leads, eliminates all live exposed terminals and electrical wiring that can be a potential hazard to employees and machines. To simplify installation, Maxistrips fitted with P2 plug assemblies can be supplied prewired, using high-temperature lead wire protected with armor cable or wire braid.

(for Type P on a 1-1/2" wide Maxistrip consult Tempco.)


Type P2A	Box and cup only	Type P2D	w/ straight plug and SS cable
Type P2C	w/ straight plug and galvanized cable	Type P2E	w/ straight plug and wire braid
-			

Standard (Non-Stock) Sizes and Ratings Width 1-1/2" (38.1 mm)

Length			Watt Density		Part Number	
in	mm	Wattage	W/in ²	W/cm ²	120V	240V
31/2	88.9	130	25	4	MXS00001	—
33/4	95.3	140	25	4	MXS00002	_
4	101.6	150	25	4	MXS00003	_ `
4¼	108.0	160	25	4	MXS00004	_
41/2	114.3	170	25	4	MXS00005	—
4¾	120.7	180	25	4	MXS00006	_
5	127.0	190	25	4	MXS00007	_
5	127.0	150	20	3	MXS00008	_
51/4	133.4	200	25	4	MXS00009	—
51/2	139.7	205	25	4	MXS00010	_
5¾	146.1	215	25	4	MXS00011	_
6	152.4	225	25	4	MXS00012	_
61/4	158.8	230	25	4	MXS00013	—
6½	165.1	240	25	4	MXS00014	_
6¾	171.5	250	25	4	MXS00015	_
7	177.8	260	25	4	MXS00016	_
71⁄4	184.2	270	25	4	MXS00017	—
7½	190.5	170	15	2	MXS00018	_
7½	190.5	225	20	3	MXS00019	_
7½	190.5	280	25	4	MXS00020	MXS00021
7¾	196.9	290	25	4	MXS00022	MXS00023
8	203.2	240	20	3	MXS00024	MXS00025
8	203.2	300	25	4	MXS00026	MXS00027
81/4	209.6	310	25	4	MXS00028	MXS00029 /

Length			Watt Density		Part Number	
in	mm	Wattage	W/in ²	W/cm ²	120V	240V
81/2	215.9	320	25	4	MXS00030	MXS00031
8¾	222.3	330	25	4	MXS00032	MXS00033
9	228.6	270	25	4	MXS00034	MXS00035
9	228.6	335	25	4	MXS00036	MXS00037
91/4	235.0	345	25	4	MXS00038	MXS00039
9½	241.3	350	25	4	MXS00040	MXS00041
9 ³ ⁄ ₄	247.7	355	25	4	MXS00042	MXS00043
10	254.0	300	20	3	MXS00044	MXS00045
10	254.0	375	25	4	MXS00046	MXS00047
10¼	260.4	385	25	4	MXS00048	MXS00049
10½	266.7	315	20	3	MXS00050	MXS00051
10½	266.7	395	25	4	MXS00052	MXS00053
11	279.4	330	20	3	MXS00054	MXS00055
11	279.4	410	25	4	MXS00056	MXS00057
11¼	285.8	335	20	3	MXS00058	MXS00059
11½	292.1	345	20	3	MXS00060	MXS00061
12	304.8	270	15	2	MXS00062	MXS00063
12	304.8	450	25	4	MXS00064	MXS00065
12	304.8	360	20	3	MXS00066	MXS00067
12½	317.5	375	20	3	MXS00068	MXS00069
12¾	323.9	380	20	3	MXS00070	MXS00071
13	330.2	290	15	2	MXS00072	MXS00073
13	330.2	390	20	3	MXS00074	MXS00075
14	355.6	420	20	3	MXS00076	MXS00077

View Product Inventory @ www.tempco.com



Strip Heaters



MAXISTRIP

Standard (Non-Stock) Sizes and Ratings

Width 2-1/2" (63.5 mm)

Length			Watt Density		Part Number	
in	mm	Wattage	W/in ²	W/cm ²	120V	240V
31/2	88.9	175	20	3	MXS00078	_
3¾	95.3	230	25	4	MXS00079	_
4	101.6	250	25	4	MXS00080	_
4½	114.3	280	25	4	MXS00081	_
5	127.0	310	25	4	MXS00082	_
51/2	139.7	340	25	4	MXS00083	_
6	152.4	375	25	4	MXS00084	_
$6\frac{1}{2}$	165.1	325	20	3	MXS00085	_
6¾	171.5	335	20	3	MXS00086	MXS00087
7	177.8	435	25	4	MXS00088	MXS00089
$7\frac{1}{4}$	184.2	360	20	3	MXS00090	MXS00091
$7\frac{1}{2}$	190.5	465	25	4	MXS00092	MXS00093
71/8	200.0	295	15	2	MXS00094	MXS00095
8	203.2	400	20	3	MXS00096	MXS00097
8	203.2	500	25	4	MXS00098	MXS00099
81/4	209.6	410	20	3	MXS00100	MXS00101
81/2	215.9	530	25	4	MXS00102	MXS00103
9	228.6	560	25	4	MXS00104	MXS00105
$9\frac{1}{2}$	241.3	590	25	4	MXS00106	MXS00107
10	254.0	500	20	3	MXS00108	MXS00109
10	254.0	625	25	4	MXS00110	MXS00111
$10\frac{1}{2}$	266.7	650	25	4	MXS00112	MXS00113
11	279.4	550	25	4	MXS00114	MXS00115
$11\frac{1}{2}$	292.1	575	20	3	MXS00116	MXS00117
11½	292.1	715	25	4	MXS00118	MXS00119
12	304.8	600	20	3	MXS00120	MXS00121
12	304.8	750	25	4	MXS00122	MXS00123
12½	317.5	625	25	4	MXS00124	MXS00125
13	330.2	650	25	4	MXS00126	MXS00127
13½	342.9	675	25	4	MXS00128	MXS00129
14	355.6	700	20	3	MXS00130	MXS00131
14	355.6	875	25	4	MXS00132	MXS00133

Width 3" (76.2 mm)

Length			Watt Density		Part Number	
in	mm	Wattage	W/in ²	W/cm ²	120V	240V
6	152.4	450	25	4	MXS00134	MXS00135
6½	165.1	485	25	4	MXS00136	MXS00137
7	177.8	525	25	4	MXS00138	MXS00139
7½	190.5	560	25	4	MXS00140	MXS00141
8	203.2	600	25	4	MXS00142	MXS00143
81/2	215.9	635	25	4	MXS00144	MXS00145
9	228.6	675	25	4	MXS00146	MXS00147
9½	241.3	710	25	4	MXS00148	MXS00149
10	254.0	600	20	3	MXS00150	MXS00151
10½	266.7	630	20	3	MXS00152	MXS00153
11	279.4	660	20	3	MXS00154	MXS00155
11½	292.1	690	20	3	MXS00156	MXS00157
12	304.8	720	20	3	MXS00158	MXS00159
12½	317.5	750	20	3	MXS00160	MXS00161
13	330.2	780	20	3	MXS00162	MXS00163
13½	342.9	810	20	3	MXS00164	MXS00165

Width 4" (101.6 mm)

Length in mm		Wattage	Watt Density W/in ² W/cm ²		Part Number 120V 240V	
6	152.4	600	25	4	MXS00166	MXS00167
7	177.8	700	25	4	MXS00168	MXS00169
8	203.2	800	25	4	MXS00170	MXS00171
9	228.6	900	25	4	MXS00172	MXS00173
10	254.0	1000	25	4	MXS00174	MXS00175
11	279.4	880	20	3	MXS00176	MXS00177
12	304.8	960	20	3	MXS00178	MXS00179
121/2	317.5	1000	20	3	MXS00180	MXS00181
13	330.2	1040	20	3	MXS00182	MXS00183
13½	342.9	1080	20	3	MXS00184	MXS00185

Ordering Information

Catalog Heaters

Select a Maxistrip Heater from the Standard Sizes and Ratings lists above. Note that Part Numbers shown are for heaters with type "S" termination. Specify Part Number and Quantity. Lead time is 3 weeks. **Custom Engineered/Manufactured Heaters**

An electric heater can be very application specific; for sizes and ratings not listed, **TEMPCO** will design and manufacture a Maxistrip Heater to meet your requirements. *Standard lead time is 3 weeks.*

Please Specify the following:

- Width
 - Length
 - Wattage
 - Voltage

Termination Types

Lead Length

- Cable/Braid Length
- Optional Features

WARNING: Cancer and Reproductive Harm - www.P65Warnings.ca.gov.

(800) 323-6859 • Email: sales@tempco.com